

FITTING INSTRUCTIONS FOR CLG0009CG/LH FACTORY CARBON LEVER DEFENDER DUCATI X DIAVEL/S 16- 1260/S 19- HYPD 950 SP/RVE 21- HONDA MONKEY 18-

Page | 1

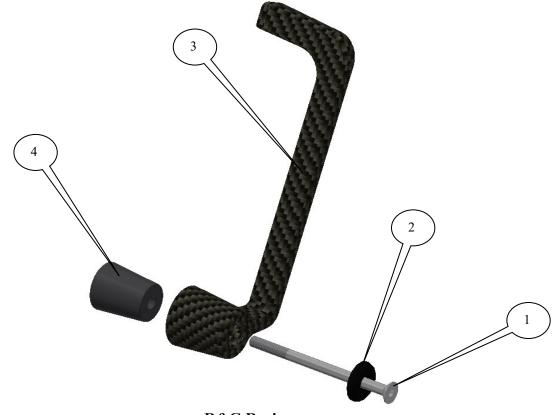


PLEASE ENSURE THAT THIS PRODUCT WILL FIT BEFORE ANY REMOVAL OR MODIFICATIONS OF PARTS ARE MADE TO YOUR MOTORCYCLE

THIS KIT CONTAINS THE ITEMS PICTURED AND LABELLED BELOW. DO NOT PROCEED UNTIL YOU ARE SURE ALL PARTS ARE PRESENT.

Please note that the way the kit is packed does not necessarily represent the way of mounting to the bike

THE PARTS SHOWN MAY BE REPRESENTATIVE ONLY (FOR CLARITY OF INSTRUCTIONS ONLY)





LEGEND

- $\overline{\text{ITEM 1}} = M6x80 \text{mm}$ LONG COUNTER-SUNK BOLT (x1).
- ITEM 2 = CLAMP SPACER (S0928) (x1).
- ITEM 3 = CARBON LEVER GUARD (LG0006COMP).
- ITEM 4 = LARGE CONE SPACER (S0781) (x1).

Page | 2

TOOLS REQUIRED

• Set of Allen keys to include 4mm A/F.

Whatever tools required to remove original bar-end if applicable.

FITTING INSTRUCTIONS

- To fit the Lever Guard (item 3) remove the original bar end.
- Place the counter-sunk bolt (item 1) through domed counter-sunk spacer (item 2) and then through the Lever Guard so the domed spacer sits against fixed spacer in the Lever Guard.
- Place the large cone spacer (item 4) over the thread and into the Lever Guard.
- Place the original expanding assembly over the thread and up to the large cone spacer so it sits against the large cone spacer.
- Locate the assembly into the bar and position so when the motorcycle is at full lock in both directions it does not contact any other part of the motorcycle.
- Fully tighten the bolt and check operation.

IMPORTANT:- WHEN FITTING THIS PRODUCT IT IS YOUR RESPONSIBILITY TO ENSURE THAT THE PRODUCT IN NO WAY IMPEDES THE OPERATION OF THE MOTORCYCLE AND IS CHECKED REGULARLY FOR TIGHTNESS AND OPERATION.

FAILURE TO CHECK THE ABOVE COULD RESULT IN SERIOUS INJURY OR DAMAGE.

Digital copies of these instructions are available to download from <u>www.rg-racing.com</u>

ISSUE 1 07/01/2022

CONSUMER NOTICE

The catalogue description and any exhibition of samples are only broad indications of the Products and R&G may make design changes which do not diminish their performance or visual appeal and supplying them in such state shall conform to the order. The Buyer acknowledges no representation or warranty (other than as to title) has been given or will apply to the Products other than those in R&G's order or confirmation and the Buyer confirms it has chosen the Products as being of merchantable quality and suitable for its particular purposes. Where R&G fits the Products or undertakes other services it shall exercise reasonable skill and care and rectify any fault free of charge unless the workmanship has been disturbed. The Buyer is responsible for ensuring that the warranty on the motorcycle is not affected by the fitting of the Products. On return of any defective Products R&G shall at its option either supply a replacement or refund the purchase money but shall not be liable if the Products have been modified or used or maintained otherwise than in accordance with R&G's or manufacturer's instructions and good engineering practice or if the defect arises from accident or neglect. Other than identified above and otherwise its liability for causing death and personal injury, it shall not be liable for indirect or consequential loss and otherwise its liability shall be limited to the amounts paid by the Buyer for the Products or the fitting or service concerned. These terms do not affect the Buyer's statutory rights.

R&G RACING RETURNS POLICY (NON-FAULTY GOODS)

Returns must be pre-authorised (if not pre-authorised the return will be rejected). Goods may only be returned direct to us if they were purchased direct from us (customer must prove if necessary). Otherwise to be returned to original vendor. Goods must be in re-sellable condition, in the opinion of R&G Racing. All returns are subject to a 25% restocking and handling fee (25% of the gross value exc. P&P - at the prevailing price at time of purchase). The customer must pay any and all carriage charges. No returns of discontinued products, unless within 14 days of purchase. This policy does not affect your statutory rights and does not refer to faulty goods.



INSTRUCTIONS DE MONTAGE POUR CLG0009CG/LH DEFENDER À LEVIER DE CARBONE D'USINE DUCATI X DIAVEL/S 16- 1260/S 19- HYPD 950 SP/RVE 21- HONDA MONKEY 18-

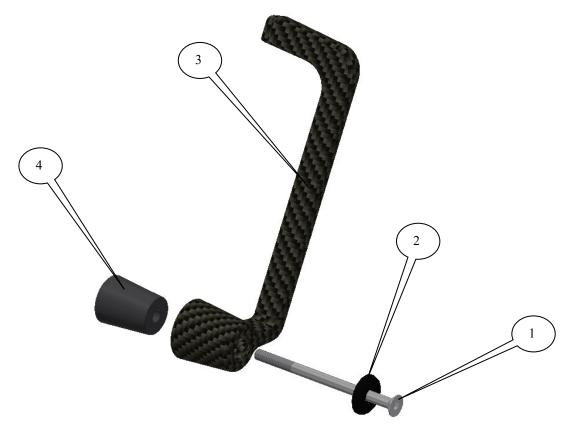
Page | 3



VERIFIER QUE LE PRODUIT EST BIEN COMPATIBLE AVEC VOTRE MOTO AVANT D'ENLEVER / MODIFIER QUELCONQUE PARTIE DE LA MOTO

Le kit contient les articles exposés ci-dessous, vérifier que toutes les pièces soient présentes avant de procéder au montage. La façon dont le kit est emballé ne correspond pas forcément à la façon de monter les pièces sur la moto.

LES PARTIES PRESENTEES PEUVENT ETRE UNIQUEMENT REPRESENTATIVES (POUR LA CLARTE DES INSTRUCTIONS UNIQUEMENT)





LEGENDE

- ARTICLE 1 = M6x80mm BOULON (x1).
- ARTICLE 2 = ENTRETOISE (S0928) (x1).
- ARTICLE 3 = PROTECTION POIGNEE EN FIBRE DE CARBONE (LG0006COMP).
- ARTICLE 4 = ENTRETOISE CONIQUE (\$0781) (x1).

Page | 4

TOOLS REQUIRED

• Clés Allen 4mm A/F.

• Outil adéquat pour enlever l'embout de guidon.

INSTRUCTIONS DE MONTAGE

- Pour monter le Garde levier (article 3), enlever l'embout de guidon d'origine.
- Placer le boulon (article 1) dans l'entretoise (article 2) puis dans le Garde levier de façon à ce que l'entretoise se place contre l'entretoise fixée dans le Garde levier.
- Placer l'entretoise conique (article 4) sur le filetage puis dans le Garde levier.
- Placer l'assemblage d'expansion sur le filetage et l'entretoise conique pour qu'il se place contre l'entretoise conique.
- Placer l'assemblage dans le guidon puis positionnez-le de façon à ce qu'il ne touche aucune partie de la moto lorsque le guidon est en position de blocage, à gauche et à droite.
- Serrer le boulon puis vérifier le fonctionnement.

IMPORTANT:

IL EST DE VOTRE RESPONSABILITE DE VERIFIER QUE CET ACCESSOIRE NE GENE EN AUCUN CAS LE BON FONCTIONNEMENT DE LA MOTO, ET DE VOUS ASSURER QU'IL SOIT TOUJOURS CORRECTEMENT SERRE ET OPERATIONNEL.

NE PAS EFFECTUER CES VERIFICATIONS PEUT ENTRAINER DES DEGATS SERIEUX TANT POUR LA MOTO QUE POUR LE MOTARD.

Notice disponible au téléchargement sur www.rg-racing.com

ISSUE 1 07/01/2022

CONSUMER NOTICE

The catalogue description and any exhibition of samples are only broad indications of the Products and R&G may make design changes which do not diminish their performance or visual appeal and supplying them in such state shall conform to the order. The Buyer acknowledges no representation or warranty (other than as to title) has been given or will apply to the Products other than those in R&G's order or confirmation and the Buyer confirms it has chosen the Products as being of merchantable quality and suitable for its particular purposes. Where R&G fits the Products or undertakes other services it shall exercise reasonable skill and care and rectify any fault free of charge unless the workmanship has been disturbed. The Buyer is responsible for ensuring that the warranty on the motorcycle is not affected by the fitting of the Products. On return of any defective Products R&G shall at its option either supply a replacement or refund the purchase money but shall not be liable if the Products have been modified or used or maintained otherwise than in accordance with R&G's or manufacturer's instructions and good engineering practice or if the defect arises from accident or neglect. Other than identified above and subject to R&G not limiting its liability for causing death and personal injury, it shall not be liable for indirect or consequential loss and otherwise its liability shall be limited to the amounts paid by the Buyer for the Products or the fitting or service concerned. These terms do not affect the Buyer's statutory rights.

R&G RACING RETURNS POLICY (NON-FAULTY GOODS)

Returns must be pre-authorised (if not pre-authorised the return will be rejected). Goods may only be returned direct to us if they were purchased direct from us (customer must prove if necessary). Otherwise to be returned to original vendor. Goods must be in re-sellable condition, in the opinion of R&G Racing. All returns are subject to a 25% restocking and handling fee (25% of the gross value exc. P&P - at the prevailing price at time of purchase). The customer must pay any and all carriage charges. No returns of discontinued products, unless within 14 days of purchase. This policy does not affect your statutory rights and does not refer to faulty goods.

R&G Racing



FITTING INSTRUCTIONS FOR CLG0009CG/RH FACTORY CARBON LEVER DEFENDER DUCATI X DIAVEL/S 16- 1260/S 19- HYPD 950 SP/RVE 21- HONDA MONKEY 18-

Page | 1

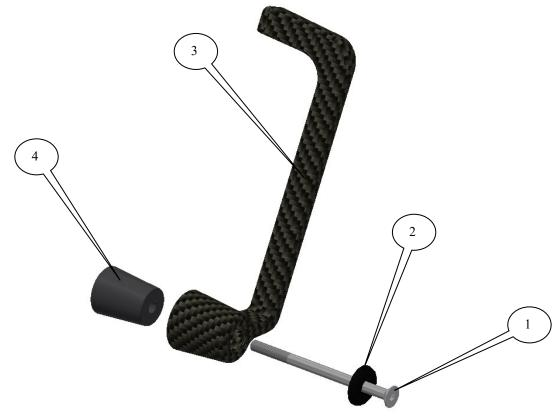


PLEASE ENSURE THAT THIS PRODUCT WILL FIT BEFORE ANY REMOVAL OR MODIFICATIONS OF PARTS ARE MADE TO YOUR MOTORCYCLE

THIS KIT CONTAINS THE ITEMS PICTURED AND LABELLED BELOW. DO NOT PROCEED UNTIL YOU ARE SURE ALL PARTS ARE PRESENT.

Please note that the way the kit is packed does not necessarily represent the way of mounting to the bike

THE PARTS SHOWN MAY BE REPRESENTATIVE ONLY (FOR CLARITY OF INSTRUCTIONS ONLY)





LEGEND

- $\overline{\text{ITEM 1} = M6x80}$ mm LONG COUNTER-SUNK BOLT (x1).
- ITEM 2 = CLAMP SPACER (S0928) (x1).
- ITEM 3 = CARBON LEVER GUARD (LG0005COMP).
- ITEM 4 = LARGE CONE SPACER (S0781) (x1).

Page | 2

TOOLS REQUIRED

• Set of Allen keys to include 4mm A/F.

Whatever tools required to remove original bar-end if applicable.

FITTING INSTRUCTIONS

- To fit the Lever Guard (item 3) remove the original bar end.
- Place the counter-sunk bolt (item 1) through domed counter-sunk spacer (item 2) and then through the Lever Guard so the domed spacer sits against fixed spacer in the Lever Guard.
- Place the large cone spacer (item 4) over the thread and into the Lever Guard.
- Place the original expanding assembly over the thread and up to the large cone spacer so it sits against the large cone spacer.
- Locate the assembly into the bar and position so when the motorcycle is at full lock in both directions it does not contact any other part of the motorcycle.
- Fully tighten the bolt and check operation.

IMPORTANT:- WHEN FITTING THIS PRODUCT IT IS YOUR RESPONSIBILITY TO ENSURE THAT THE PRODUCT IN NO WAY IMPEDES THE OPERATION OF THE MOTORCYCLE AND IS CHECKED REGULARLY FOR TIGHTNESS AND OPERATION.

FAILURE TO CHECK THE ABOVE COULD RESULT IN SERIOUS INJURY OR DAMAGE.

Digital copies of these instructions are available to download from <u>www.rg-racing.com</u>

ISSUE 1 07/01/2022

CONSUMER NOTICE

The catalogue description and any exhibition of samples are only broad indications of the Products and R&G may make design changes which do not diminish their performance or visual appeal and supplying them in such state shall conform to the order. The Buyer acknowledges no representation or warranty (other than as to title) has been given or will apply to the Products other than those in R&G's order or confirmation and the Buyer confirms it has chosen the Products as being of merchantable quality and suitable for its particular purposes. Where R&G fits the Products or undertakes other services it shall exercise reasonable skill and care and rectify any fault free of charge unless the workmanship has been disturbed. The Buyer is responsible for ensuring that the warranty on the motorcycle is not affected by the fitting of the Products. On return of any defective Products R&G shall at its option either supply a replacement or refund the purchase money but shall not be liable if the Products have been modified or used or maintained otherwise than in accordance with R&G's or manufacturer's instructions and good engineering practice or if the defect arises from accident or neglect. Other than identified above and otherwise its liability shall be limited to the amounts paid by the Buyer for the Products or the fitting or service concerned. These terms do not affect the Buyer's statutory rights.

R&G RACING RETURNS POLICY (NON-FAULTY GOODS)

Returns must be pre-authorised (if not pre-authorised the return will be rejected). Goods may only be returned direct to us if they were purchased direct from us (customer must prove if necessary). Otherwise to be returned to original vendor. Goods must be in re-sellable condition, in the opinion of R&G Racing. All returns are subject to a 25% restocking and handling fee (25% of the gross value exc. P&P – at the prevailing price at time of purchase). The customer must pay any and all carriage charges. No returns of discontinued products, unless within 14 days of purchase. This policy does not affect your statutory rights and does not refer to faulty goods.



INSTRUCTIONS DE MONTAGE POUR CLG0009CG/RH DEFENDER À LEVIER DE CARBONE D'USINE DUCATI X DIAVEL/S 16- 1260/S 19- HYPD 950 SP/RVE 21- HONDA MONKEY 18-

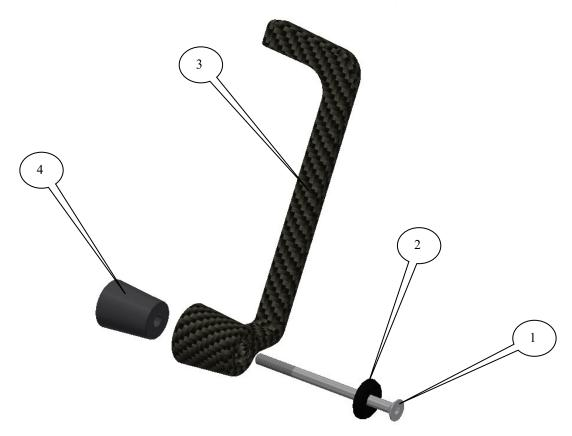
Page | 3



VERIFIER QUE LE PRODUIT EST BIEN COMPATIBLE AVEC VOTRE MOTO AVANT D'ENLEVER / MODIFIER QUELCONQUE PARTIE DE LA MOTO

Le kit contient les articles exposés ci-dessous, vérifier que toutes les pièces soient présentes avant de procéder au montage. La façon dont le kit est emballé ne correspond pas forcément à la façon de monter les pièces sur la moto.

LES PARTIES PRESENTEES PEUVENT ETRE UNIQUEMENT REPRESENTATIVES (POUR LA CLARTE DES INSTRUCTIONS UNIQUEMENT)





LEGENDE

- ARTICLE 1 = M6x80mm BOULON (x1).
- ARTICLE 2 = ENTRETOISE (S0928) (x1).
- ARTICLE 3 = PROTECTION POIGNEE EN FIBRE DE CARBONE (LG0005COMP).
- ARTICLE 4 = ENTRETOISE CONIQUE (\$0781) (x1).

Page | 4

TOOLS REQUIRED

• Clés Allen 4mm A/F.

• Outil adéquat pour enlever l'embout de guidon.

INSTRUCTIONS DE MONTAGE

- Pour monter le Garde levier (article 3), enlever l'embout de guidon d'origine.
- Placer le boulon (article 1) dans l'entretoise (article 2) puis dans le Garde levier de façon à ce que l'entretoise se place contre l'entretoise fixée dans le Garde levier.
- Placer l'entretoise conique (article 4) sur le filetage puis dans le Garde levier.
- Placer l'assemblage d'expansion sur le filetage et l'entretoise conique pour qu'il se place contre l'entretoise conique.
- Placer l'assemblage dans le guidon puis positionnez-le de façon à ce qu'il ne touche aucune partie de la moto lorsque le guidon est en position de blocage, à gauche et à droite.
- Serrer le boulon puis vérifier le fonctionnement.

IMPORTANT:

IL EST DE VOTRE RESPONSABILITE DE VERIFIER QUE CET ACCESSOIRE NE GENE EN AUCUN CAS LE BON FONCTIONNEMENT DE LA MOTO, ET DE VOUS ASSURER QU'IL SOIT TOUJOURS CORRECTEMENT SERRE ET OPERATIONNEL.

NE PAS EFFECTUER CES VERIFICATIONS PEUT ENTRAINER DES DEGATS SERIEUX TANT POUR LA MOTO QUE POUR LE MOTARD.

Notice disponible au téléchargement sur <u>www.rg-racing.com</u>

ISSUE 1 07/01/2022

CONSUMER NOTICE

The catalogue description and any exhibition of samples are only broad indications of the Products and R&G may make design changes which do not diminish their performance or visual appeal and supplying them in such state shall conform to the order. The Buyer acknowledges no representation or warranty (other than as to title) has been given or will apply to the Products other than those in R&G's order or confirmation and the Buyer confirms it has chosen the Products as being of merchantable quality and suitable for its particular purposes. Where R&G fits the Products or undertakes other services it shall exercise reasonable skill and care and rectify any fault free of charge unless the workmanship has been disturbed. The Buyer is responsible for ensuring that the warranty on the motorcycle is not affected by the fitting of the Products. On return of any defective Products R&G shall at its option either supply a replacement or refund the purchase money but shall not be liable if the Products have been modified or used or maintained otherwise than in accordance with R&G's or manufacturer's instructions and good engineering practice or if the defect arises from accident or neglect. Other than identified above and subject to R&G not limiting its liability for causing death and personal injury, it shall not be liable for indirect or consequential loss and otherwise its liability shall be limited to the amounts paid by the Buyer for the Products or the fitting or service concerned. These terms do not affect the Buyer's statutory rights.

R&G RACING RETURNS POLICY (NON-FAULTY GOODS)

Returns must be pre-authorised (if not pre-authorised the return will be rejected). Goods may only be returned direct to us if they were purchased direct from us (customer must prove if necessary). Otherwise to be returned to original vendor. Goods must be in re-sellable condition, in the opinion of R&G Racing. All returns are subject to a 25% restocking and handling fee (25% of the gross value exc. P&P - at the prevailing price at time of purchase). The customer must pay any and all carriage charges. No returns of discontinued products, unless within 14 days of purchase. This policy does not affect your statutory rights and does not refer to faulty goods.

R&G Racing